






Clamping element with variable throat depth TWV

Order number	Dia- meter	Opening	Throat depth	Rail	Weight	PU	
	mm	mm	mm	mm	kg	qty.	V3
TWV16-20-15-2K	16	200	30-150	22 x 8.5	1.12	1	
TWV16-20-15K	16	200	30-150	22 x 8.5	1.04	1	
TWV16-20-15H	16	200	60-150	22 x 8.5	1.21	1	



Clamping element with fixed throat depth TW



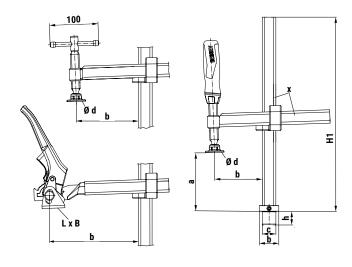
Order number	Dia- meter	Opening	Throat depth	Rail	Weight	PU	
	mm	mm	mm	mm	kg	qty.	V3
TW16-20-10-2K	16	200	100	22 x 8.5	0.93	1	
TW16-20-10K	16	200	100	22 x 8.5	0.86	1	
TW16-20-10H	16	200	100	22 x 8 5	1 01	1	

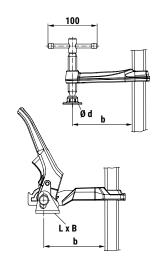
- Precise, individual clamping
- Tempered profile and sliding arm for sprung and elastic clamping
- Infinitely adjustable throat depth (TWV)

Various design versions:

- High quality 2-component plastic handle and tommy bar with rounded ends each with smooth-running trapezoidal threaded spindle and tool-free pressure plate replacement
- Lever handle with an indexing mechanism for controlled, fast and vibrationproof clamping

3D CAD data in the download area of the BESSEY website





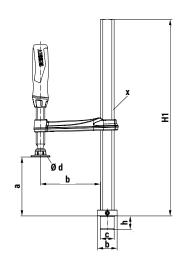


Table of dimensions TWV16 / TW16

	Bolt Ø	Bolt	Opening a	Throat depth b	Height of base H1	Pressure plate dimensions		Foot F		Rail
	c	height h				LxB	Ød	Foot Ø e	Foot height	profile x
	mm	mm	mm	mm	mm	mm	mm	mm	mm	mm
TWV16-20-15-2K	16	20.5	200	30 - 150	265	-	32	30	10	22 x 8.5
TWV16-20-15K	16	20.5	200	30 - 150	265	_	32	30	10	22 x 8.5
TWV16-20-15H	16	20.5	200	60 – 150	265	41 x 26	-	30	10	22 x 8.5
TW16-20-10-2K	16	20.5	200	100	265	-	32	30	10	22 x 8.5
TW16-20-10K	16	20.5	200	100	265	-	32	30	10	22 x 8.5
TW16-20-10H	16	20.5	200	100	265	41 x 26	=	30	10	22 x 8.5







Easily and quickly to use

BESSEY clamping elements of the TWV16 and TW16 series can be used with just a few turns on all standard workbenches:

- due to the con nection of the TW16AW workbench adapter available in 3 sizes suitable for 19 mm, 20 mm and 30 mm hole diameter
- due to replaceable bolts on the adapter for the use of further hole systems



Precise and safe

BESSEY always offers the right clamping element for different requirements:

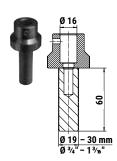
- due to 2 throat depth variants: either with infinitely adjustable (TWV) or fixed throat depth (TW)
- due to 3 handle variations: the 2-component plastic handle and tommy bar - each with smoothrunning trapezoidal threaded spindle and tool-free pressure plate replacement - and lever handle with an indexing mechanism for controlled, fast and vibration-free clamping

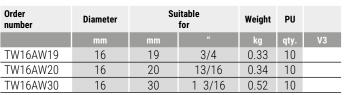
Robust and highly hard-wearing

The tried-and-tested BESSEY all-steel clamp solutions were the inspiration for the development of the clamping elements and guarantee a form-stable and torsion-free tool:

- due to the unique BESSEY steel quality, which is available in the optimized profile shape as well as the easy-going spindle
- due to the particularly hard-wearing steel cams at the lever handle

Workbench adapter TW16AW







- Accessories for BESSEY TWV and TW clamping elements with 16 hole system
- Suitable for all common workbenches with a hole system
- Can be used without tools
- The stud pin can be changed to use other hole systems

Your dealer:

BESSEY Tool GmbH & Co. KG Mühlwiesenstraße 40 74321 Bietigheim-Bissingen, Germany Fon +49 7142 401-0 Fax +49 7142 401-452 E-Mail: tool-info@bessey.de







